

ISIN : LU2443915082 (IC - Share USD)

UBAM - DIVERSIFIED INCOME OPPORTUNITIES

Monthly Institutional Factsheet | 27.03.2024

Marketing Communication for Professional Investors in Switzerland or Professional Investors as defined by the relevant laws, Fund classification under the Sustainable Financial Disclosure Regulation (SFDR): Article 8

PERFORMANCE & KEY METRICS

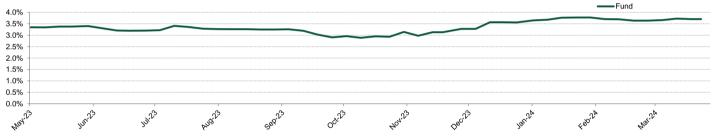
PERFORMANCE	
	Fund
March 2024	1.05%
YTD	0.78%
1Y	6.94%
3Y	-
5Y	-
10Y	-
Since inception*	7.66%
2023	7.85%
2022	-
2021	-



IC-Share class (LU2443915082, UBDIOCI LX), net of fees The fund is actively managed. Past performance is not a guide to current or future results. See the disclaimer at the end of this document.

NAV : 107.66 USD

1 YEAR-ROLLING VOLATILITY ٠



KEY METRICS

	Fund
Annualised Volatility**	3.6
Sharpe Ratio**	-0.1
Duration	4.0
Credit Spread Duration	2.8
Yield to Worst, in %	5.9
Average Spread, in bps	151

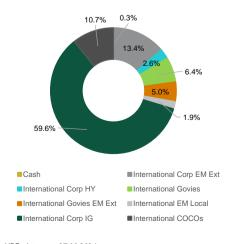
Fund Average Coupon (%) 4.6 Average Rating BBB+ Number of Issuers 101 Top 10 holdings, in % 25.2 Size, in M USD 168.9

**Statistics computed since inception Source: UBP; data as at 27.03.2024

PORTFOLIO BREAKDOWN

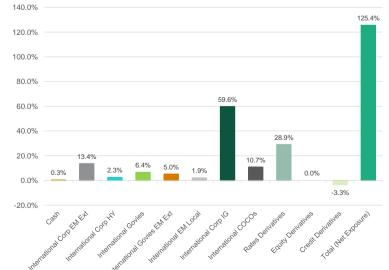
ALLOCATION ٠

Allocation to cash products



Allocation including derivatives

Inter

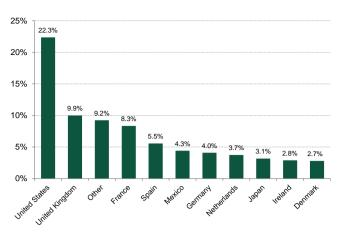


Source: UBP; data as at 27.03.2024

^{*}Inception date : 10.05.2022

^{*} rebased at 100 Source: UBP; data as at 27.03.2024

COUNTRY

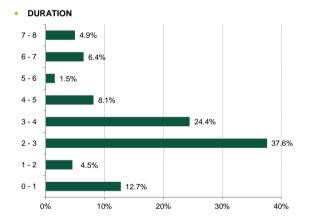


Source: UBP; data as at 27.03.2024

• CURRENCY

	Weight	Duration Contribution	Spread Duration Contribution
USD	97.9%	3.8	3.1
JPY	1.1%	0.0	0.0
СZК	0.0%	0.0	0.0
EUR	-0.1%	0.1	-0.3
MXN	0.5%	0.0	0.0
EGP	0.4%	0.0	0.0
GBP	0.0%	0.0	0.0
BRL	0.0%	0.0	0.0
INR	0.9%	0.0	0.0
CNH	-0.9%	0.0	0.0
HUF	0.2%	0.0	0.0
PLN	0.0%	0.0	0.0
KZT	0.3%	0.0	0.0
ZAR	0.0%	0.0	0.0
CHF	-0.3%	0.0	0.0
Total	100.0%	4.0	2.8

Source: UBP; data as at 27.03.2024



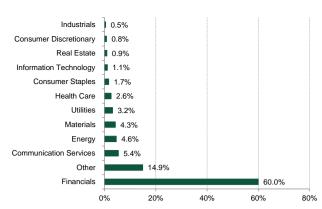
Source: UBP; data as at 27.03.2024

TOP 10 ISSUERS*

Name	Weight
UBAM - HYBRID BOND	8.2%
KFW	4.0%
BANCO BILBAO VIZCAYA ARGENTARIA SA	2.8%
DANSKE BANK A/S	2.7%
SOCIETE GENERALE SA	2.4%
BANCO SANTANDER SA	2.4%
GOLDMAN SACHS GROUP INC/THE	2.3%
UBS GROUP AG	2.2%
BPCE SA	2.1%
CREDIT AGRICOLE SA	2.1%
Total	31.2%

Source: UBP; data as at 27.03.2024 * excluding derivatives

• SECTOR



CURVE RISK

	Weight	Duration Contribution	Spread Duration Contribution
USD	95.8%	3.8	3.1
BRL	0.4%	0.0	0.0
CHF	-0.2%	0.0	0.0
CLP	0.0%	0.0	0.0
CNH	0.0%	0.0	0.0
EGP	0.4%	0.0	0.0
COP	0.1%	0.0	0.0
СZК	0.0%	0.0	0.0
EUR	2.4%	0.1	-0.3
GBP	0.0%	0.0	0.0
JPY	0.0%	0.0	0.0
ZAR	0.5%	0.0	0.0
PLN	0.0%	0.0	0.0
MXN	0.6%	0.0	0.0
HUF	0.0%	0.0	0.0
Total	100.0%	4.0	2.8

• RATING

	Weight	Duration Contribution	Spread Duration Contribution
AAA	5.5%	0.1	0.1
AA	1.0%	0.9	0.0
A	15.3%	0.4	0.0
BBB	64.7%	1.8	1.8
BB	11.9%	0.5	0.6
В	0.3%	0.0	0.0
CCC	0.2%	0.0	0.0
CC	0.2%	0.0	0.0
С	0.0%	0.0	0.0
D	0.2%	0.0	0.0
NR	0.4%	0.3	0.2
Cash	0.3%	0.0	0.0
Total	100.0%	4.0	2.8

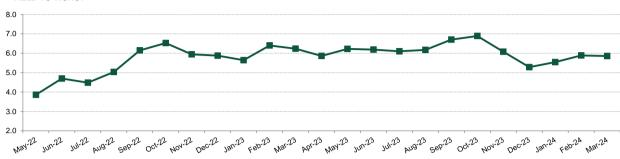
HISTORICAL ANALYSIS

PORTFOLIO DATA

	Mar-24	Feb-24	Jan-24	Dec-23	Nov-23	Oct-23	Sep-23
Top 10 Holdings in %	25.2%	24.0%	23.6%	21.3%	20.6%	20.4%	20.9%
Number of holdings	124	122	122	142	147	146	144
Yield to Worst	5.9	5.9	5.5	5.3	6.1	6.9	6.7
Duration	4.0	3.8	4.0	4.1	3.6	3.6	3.4
Average Rating	BBB+						

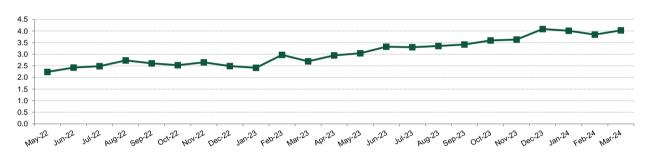
Source: UBP; data as at 27.03.2024



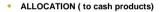


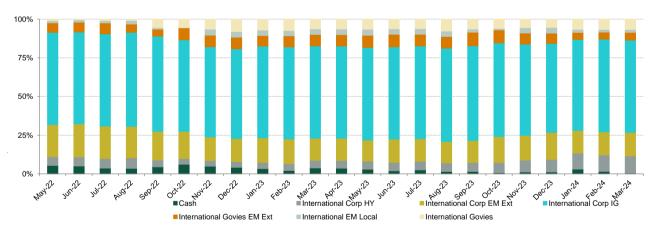
Source: UBP; data as at 27.03.2024

DURATION



Source: UBP; data as at 27.03.2024





Source: UBP; data as at 27.03.2024

	Fund
ESG Quality Score	7.0
Environmental	7.1
Social	4.9
Governance	5.6
ESG Rating	Α

Source: @2024 MSCI ESG Research LLC – Reproduced by permission; data as at 27.03.2024 ESG Quality Score /10

	Fund
Weight Average Carbon Intensity*	158.9
Weighted Average Carbon Intensity Coverage	91.7%
Weight Average GHG Intensity**	659.6
Weighted Average GHG Intensity Coverage	6.0%

Source: @2024 MSCI ESG Research LLC – Reproduced by permission; data as at 27.03.2024 *(tons CO2e/\$M Sales) - Corporate issuers **(tons CO2e/\$M GDP) - Sovereign issuers

Source: @2024 MSCI ESG Research LLC - Reproduced by permission; data as at 27.03.2024

Although UBP SA's information providers, including without limitation, MSCI ESG Research LLC and its affiliates (the "ESG Parties"), obtain information from sources they consider reliable, none of the ESG Parties warrants or guarantees the originality, accuracy and/or completeness of any data herein. None of the ESG Parties makes any express or implied warranties of any kind, and the ESG Parties hereby expressly disclaim all warranties of merchantability and fitness for a particular purpose, with respect to any data herein. None of the ESG Parties shall have any liability for any errors or omissions in connection with any data herein. With any data herein, with any data herein, with any data herein, with any data herein, and the ESG Parties hall any of the foregoing, in no event shall any of the ESG Parties have any liability for any direct, indirect, special, punitive, consequential or any other damages (including lost profits) even if notified of the possibility of such damages.

APPENDIX

• ESG Rating

The ESG Rating is derived from ESG Quality Score. The score is mapped to a seven-letter scale: best (AAA) to worst (CCC). The ESG Quality Score is mapped to a Letter Rating as follows: [8.6, 10] -> AAA; [7.1, 8.6] -> AAA; [5.7, 7.1] -> A; [4.3, 5.7] -> BBB; [2.9, 4.3] -> BB; [1.4, 2.9] -> B, [0; 1.4] -> CCC.

ESG Quality Score

The ESG Quality Score represents either the ESG Ratings Final Industry-Adjusted Score or Government Adjusted ESG Score of the issuer. ESG Ratings indicate how well an issuer manages its most material ESG risks relative to sector peers. Government Ratings indicates overall environmental, social, and governance (ESG) performance of a region. While the three underlying scores (Environmental, Social, Governance) are absolute scores, the ESG Quality Score is relative to industry/regional peers and thus cannot be easily deducted from the three underlying scores. The net exposure of ESG rating positive trend, ESG rating negative trend and ESG tail risk (specifically holdings with CCC and B ESG Ratings) are applied as a multiplier to the weighted average score to calculate the ESG Quality Score.

Environmental Score

The ESG Environmental Score represents either the Intangible Value Assessment (IVA) Environmental Pillar Score or Government Rating Environmental Pillar Score of the issuer. The score indicates how well an issuer manages its environmental issues. Score ranges from 0-10. The Environmental Pillar Score represents the weighted average of all Key Issues that fall under the Environment Pillar.

Social Score

The ESG Social Score represents either the Intangible Value Assessment (IVA) Social Pillar Score or Government Rating Social Pillar Score of the issuer. The score indicates how well an issuer manages its social issues. Score ranges from 0-10. The Social Pillar Score represents the weighted average of all Key Issues that fall under the Social Pillar.

Governance Score

The ESG Governance Score represents either the Intangible Value Assessment (IVA) Governance Pillar Score or Government Rating Governance Pillar Score of the issuer. The score indicates how well an issuer manages its governance issues. Score ranges from 0-10. The Governance Pillar Score represents the weighted average of all Key Issues that fall under the Governance Pillar.

GENERAL INFORMATION

Name	UBAM - Diversified Income Opportunities	Applicable Management fee ¹	AC USD: 0.50% IC USD: 0.30% UC USD: 0.30%
Legal form	Sub-fund of UBAM, Luxembourg Domiciled SICAV, UCITS	Performance fee ¹	-
Base Currency	USD	Registered Countries ²	CH, DE, DK, ES, FI, FR, IT, LU, NL, NO, SE, UK, SG,
Other Currency Share Classes	CHF, EUR, GBP, HKD, SEK, SGD	ISIN	AC USD: LU2443909432 IC USD: LU2443915082 UC USD: LU2443910364
Cut-off time	13:00 (LU time)	Bloomberg Ticker	AC USD: UBDIOAC LX IC USD: UBDIOCI LX
Inception date	10/05/2022	Investment Manager	Union Bancaire Privée, UBP SA
Minimum Investment	None	Depositary Bank	BNP Paribas S.A. Luxembourg Branch
Liquidity	Daily	Administrator	CACEIS Bank, Luxembourg Branch

¹ Main share classes mentioned. Other share classes are available. I: Institutional share class. U: RDR compliant share class. C: Capitalisation share class

² We remind you that depending on the country, certain share classes may or may not be registered. Please inform yourself about them before any subscription.

Subscriptions to shares of the Fund can only be made on the basis of the current Key Investor Information Document (KIID), the full prospectus of the Fund, accompanied by the latest available audited annual report and the latest semi-annual report, if published thereafter and available from the fund's headquarters, the general distributor (Union Bancaire Privée, UBP SA, Geneva), or from the local representative for their country

DISCLAIMER

This is a marketing document and is intended for informational and/or marketing purposes only. It is intended to be used only by the person(s) to whom it was delivered. It may not be reproduced (in whole or in part) or delivered, given, sent or in any other way made accessible, to any other person without the prior written approval of Union Banaciare Privée, UBP SA or any entity of the UBP Group (UBP). This document reflects the opinion of UBP as of the date of issue: This document is for distribution ony to persons who are Professional Clients in Switzenhad or Professional Clients or an equivalent category of investors as defined by the relevant laws (all such persons type the persons for the date of as: "Relevant Persons."). This document is a solution to use table or or relist on the velocity of distribution, publication, or use, in whole or in part, in any jurydiction where such distribution, publication and data obtained from reliable sources. However, UBP has not the distribution publication is or ophicines contained herein, provides no warranty and gives no undertaking, express or implied the information provincing or ophicines contained herein, nor does it accept any labelity whatsoever for any errors, omisstaments. The information contained herein is subject to change without prior noice. UBP gives no undertaking to public regarding any of the information, projection contained herein, nor does it accept any labelity whatsoever for any errors, omisstaments. The information contained herein is subject to change without prior noice. UBP gives no undertaking to update this document are forward-looking statements of his document any terr expectations and esseen structures. The state and there performance is not a guide to current or turre results. The value of investment interests. Can aly and be called in this document are forward-looking statements on y augurantee future performance. The financial projection of target documents, and expressed any entity at the date dota define the rolinginal capital. Any

Pursuant to Regulation (EU) 2019/2088 of the European Parliament and of the Council of 27 November 2019 on sustainability-related disclosures in the financial services sector (the "Disclosures Regulation" or "SFDR"), funds are required to make certain disclosures. Funds falling under the scope of Article 6 of the SFDR are those which have been demend not to pursue an investment approach that explicitly promotes environmental or social characteristics or has sustainability risks as the objective. The investments underlying such financial products do not take into account the EU criteria for environmentally sustainable economic activities. Notwithstanding this classification, the Investment Managers may take and principal adverse impacts (PAIs) as stipulate of in the SFDR are those subject to sustainability risks within the meaning of the SFDR. The sustainability risks and principal adverse impacts (PAIs) as stipulate of in the SFDR are described in the fund's prospectus. In addition, unless otherwise specified, all lunds apply the UBP Responsible Investment Policy, which is available on <u>https://www.ubp.com/environement-expertise/responsible-investment.</u> UBP relies on information and data collected from third-party ESG Parties SC Parties"). Although UBP applies a proven process for selecting ESG Parties, this data may prove to be incorrect or incomplete. UBP's processes and proprietary ESG methodologies. Most of the information on ESG factors is based on historical data that may not refet the future ESG parties of the investments. Although UBP relies on any kind, and the ESQ Parties breve yconsider reliable, none of the ESG Parties warrants or guarantees the originality, accuracy and/or completees of any data herein. None of the ESG Parties shall accept any liability for any errors or omissions in connection with any data herein. None of the ESG Parties shall accept any liability for any errors or omissions in connection with any data herein. None of the ESG Parties shall accept any liability for any errors or o

Any subscriptions not based on the funds' latest prospectuses. KIDs or KIIDs (as appropriate), annual or semi-annual reports or other relevant legal documents (the "Funds' Legal Documents") shall not be acceptable. The KID is also available in the local Any subscriptions not based on the tunds tates prospectuses, KIUS (as appropriate), annual or semi-annual reports or other retevant regal documents (the "-tunds" Legal Documents) shall not be accaited by the local language of each country where the share class is registered and available on UBP Website: https://www.ubp.com/en/funds/h.hmll. The Funds" Legal Documents may be obtained free of charge from Uhion Bancaite Privée, UBP SA, 9649 true dt MRiohe, P.O. Box 1320, 1211 Geneva 1, Switzerland (UBP), from UBP Asset Management (Europe) S.A., 287–289 route d'Arion, 1150 Luxembourg, Grand Duchy of Luxembourg, and from Union Bancaite Desteine (France) SAS, 116 avenue des Champs-Elysées, 75008 Paris, France. The English version of the prospectuse of the Fund as well as a summary of investor rights associated with an investment in the Fund are available on www.ubp.com. The fund's management company may decide to terminate or cause to terminate the arrangements made for the marketing of its collective investment undertakings in accordance with Arricle 93a Olfrective 2009/GSEC. The Swiss representative and paying agent of the foreign funds mentioned herein is UBP. The Funds' Legal Documents may be obtained free of charge from UBP, as indicated above.

This content is being made available in the following countries: Switzerland: UBP is authorised and regulated in Switzerland by the Swiss Financial Market Supervisory Authority (FINMA). The head office is Union Bancaire Privée, UBP SA, 96-98 rue du Rhône, P.O. Box 1320, 1211 Geneva 1, Switzerland.

d Kingdom: UBP is authorised in the United Kingdom by the Prudential Regulation Authority (PRA) and is subject to regulation by the Fina ncial Conduct Authority (FCA) and limited regulation by the PRA.

France: Sales and distribution are carried out by Union Bancaire Gestion Institutionnelle (France) SAS, a management company licensed by the French Autorité des Marchés Financiers, - licence n° AMF GP98041; 116, av, des Champs Elvsées | 75008 Paris, France T +33 1 75 77 80 80 Fax +33 1 44 50 16 19 <u>www.ubpamfrance.com</u>

Luxembourg: through UBP Asset Management (Europe) S.A., a Management Company authorised under Chapter 15 of the Law of 17 December 2010 relating to undertakings for collective investment (the "2010 Law") and an Alternative Investment Fund Manager authorised under the Law of 12 July 2013 (the "AIFM Law"), which manages undertakings for collective investment subject to Part I of the 2010 law and other types of funds which qualify as alternative investment funds. 287-289, route d'Arion P.O. Box 79 1150 Luxembourg 1 -352 228 007 - 1 +352 228 007 - 21.

Hong Kong: UBP Asset Management Asia Limited (CE No.: AOB278) is licensed with the Securities and Futures Commission to carry on Type 1 – Dealing in Securities, Type 4 – Advising on Securities and Type 9 – Asset Management regulated activities. The document is intended only for Institutional or Corporate Professional Investor and not for public distribution. The contents of this document have not been reviewed by the Securities and Futures Commission in Hong Kong. Investment involves risks, Pas performance is not indicative of future performance. Investors should refet to the fund prospectus for future details, including the product features and risk factors. The document is intended only for Institutional Professional Investor and not for public distribution. The contents of this document and any attachments/links contained in this document are for general information only and are not advice. The information does not take into account your specific investment tojetics, financial situation and investment needs and is not designed as a substitute for professional all avoice. You should seek independent professional advice regarding the suitability of an investment product, taking into account your specific investment objectives, financial situation and investment needs and is not to estimate the contents of this document and any attachments/links contained in this document have been prepared in good faith. UBP Asset Management Asia Limited (UBP AM Asia) and all of its affiliates accept no isolability for any errors or omissions. Please note that the information may also have become outdated since is publication. UBP AM Asia not checked the accuracy or completeness of such third-party information is accurate, reliable or complete. In particular, any information sourced from third parties is not necessarily endorsed by UBP AM Asia, and UBP AM Asia has not checked the accuracy or completeness of such third-party information. estment involves risks. Past

Singapore: This document is intended only for accredited investors and institutional investors as defined under the Securities and Futues Act (Cap. 289 of Singapore) ("SFA"). Persons other than accredited investors or institutional investors (as defined in the SFA) are not the intended recipients of this document and must not act upon or rely upon any of the information in this document. The financial products or services to which this material relates will only be made available to clients who are accredited investors institutional investors institutional investors in situtional investors or institutional investors or institutional investors or institutional investors or institutional investors or index the SFA. This document has not been registered as a prospectus with the MAS. Accordingly, this document and any other document or material in connection with the offect or sale, or invitation for subscription or purchase, whether directly or indirectly, to person singapore of there do institutional investors on the securities and Futures Act (Cap. 289) of Singaport (SFA"). Securities and Futures Act (Cap. 289) of Singaport (SFA") or 3061(i) or a 305(i) or any person purchase, whether directly or indirectly, to person with the directly content than (i) to institutional investors under the Securities and Futures Act (Cap. 289) of Singapore (SFA") (i) or 305(i) or a 305(i) or any person purchase. The securities and Futures Act (Cap. 289) of Singapore (SFA") (ii) or 305(i) or a 305(i) or a 305(i) or the SFA, and in accordance with the conditions specified in Section 275 or 305 of the SFA, or (iii) otherwise pursuant to, and in accordance with the conditions of, any other applicable provision of the SFA. This advertisement has not been reviewed by the Monetary Authority of Singapore